# NORTH PARK UNIVERSITY ANNUAL REPORT

FISCAL YEAR 2008-2009

## **OUR STUDENTS**

#### Enrollment

Fall 2009 Total Enrollment:	3,201
# Undergraduate	1,852
# Continuing studies	347
# Graduate	728
# Seminary	274

# Fall 2009 Undergraduate Student Population

Distribution by Ethnicity	
% White/non-Latino	61
% Latino	10
% Other	10
% Black/non-Latino	8
% Asian or Pacific Islander	6
% International	5
% Native/Eskimo	0

# Geographic Distribution

North Park students come from 40 states and 30 foreign countries.

## Financial Aid

North Park awards more than \$10 million in scholarships, grants, loans, and workstudy funds each year, and 85 percent of our students receive some sort of financial aid.

# **OUR FINANCIAL POSITION**

## Statement of Financial Position

June 30, 2009

#### Assets

Cash and Short-term Investments	\$5,239,405
Receivables:	
Student Receivables	\$1,244,437
Student Financial Assistance Loans	\$1,922,439
Other Receivables	\$554,668
Pledges Receivable	\$911,587
Irrevocable Trusts	\$5,356,568
Investments	\$83,446,882
Property, Plant, Equipment	\$73,276,774
Other Assets	\$1,655,970
TOTAL ASSETS	\$173,608,730

## Liabilities

Α	ccounts Payable and Accrued Expense	\$5,526,537
Γ	Deferred Income, Advance Payments,	
a	nd Deposits	\$2,711,500
N	Notes and Bonds Payable	\$56,949,590
(	Sovernment Advances for Student Loans	\$1,790,523
C	Other Post-retirement Benefits	\$4,649,000
	nnuities Payable	\$96,686
Ί	OTAL LIABILITIES	\$71,723,836

### Net Assets

Unrestricted	\$46,032,949
Temporarily Restricted	\$7,001,472
Permanently Restricted (Endowment)	\$48,850,473
TOTAL NET ASSETS	\$101,884,894

TOTAL \$173,608,730

# **Current Operations**

June 30, 2009

## Revenues and Other Additions

Student Tuition and Fees (net of aid)	\$36,237,965
Other Education and General Revenues	\$376,348
Contributions and Bequests	\$2,751,680
Auxiliary Enterprises	\$7,471,695
Investment Income	\$7,317
Endowment Drawdown	\$2,490,189
TOTAL REVENUES AND	
OTHER ADDITIONS	\$49,335,194

## Expenditures and Other Deductions

Instruction	\$13,998,543
Academic Support	\$4,256,077
Student Services	\$8,516,492
Institutional Support	\$9,411,693
Operation and Maintenance	\$6,041,817
Auxiliary Enterprises	\$3,690,671
Interest	\$1,511,591
Net Transfers	\$1,892,246
TOTAL EXPENDITURES AND	
OTHER DEDUCTIONS	\$49,319,130

\$16,064

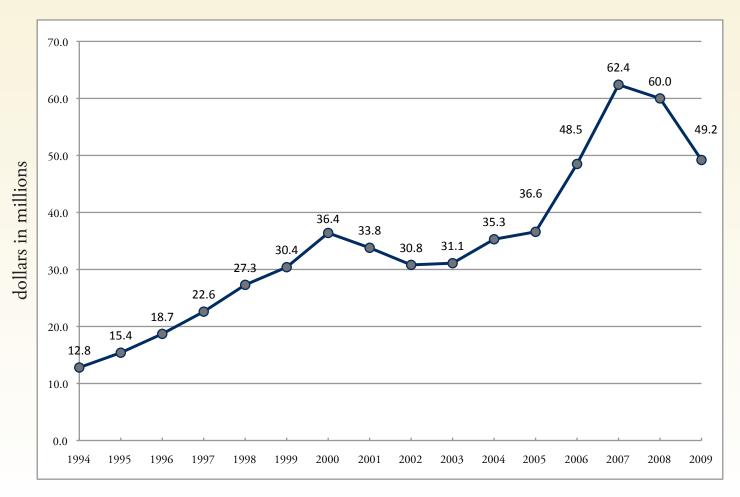
INCREASE IN FUND BALANCE

# NORTH PARK UNIVERSITY ANNUAL REPORT

FISCAL YEAR 2008-2009

# **ENDOWMENT GROWTH**

For the fiscal year ending on June 30, 2009

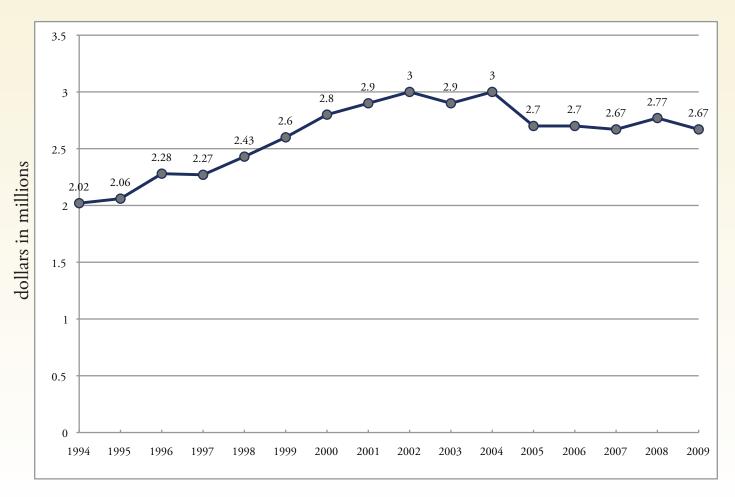


# NORTH PARK UNIVERSITY ANNUAL REPORT

FISCAL YEAR 2008-2009

# ANNUAL SUPPORT FUND

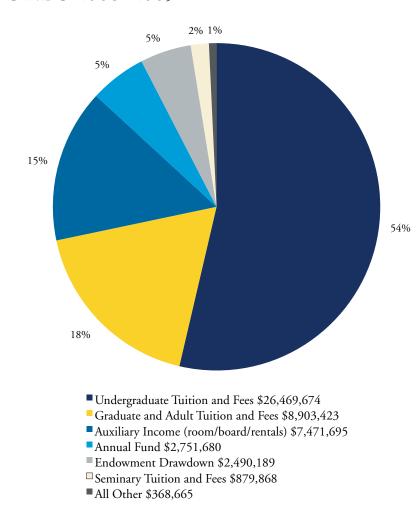
For the fiscal year ending on June 30, 2009



# NORTH PARK UNIVERSITY ANNUAL REPORT

FISCAL YEAR 2008-2009

# SOURCES OF OPERATING FUNDS 2008–2009



# USES OF OPERATING FUNDS 2008–2009

